



HFN Phoenix

302 E University Dr, Ste 301 • Phoenix, AZ 85004 P 480.894.1755 | F 480.921.9686 | E HFN_Arizona@Hanger.com

Warranty:

The frame and Mackie hinge of your brace are covered by a one year limited warranty against defects in materials or craftsmanship soft goods are covered by a six month limited warranty.

Ortho Innovations' Custom Fabricated Products Order Form

Date		Date Needed	F	P.O. #	
BILLING INFORMATIC	ON				
Facility		Contact Name			
Billing Address					
City		State	-	Zip	
Phone		Fax		•	
SHIPPING INFORMAT	ION				
Facility		Shipping Address			
City		State	-	Zip	
Phone		Fax		•	
SHIP VIA FEDEX					
Ground (FXGD)	Standard 2 Day (FX2D)	O Priority (FX1D)	🔵 1st Overnig	ght (FX1A)	Other
PATIENT INFORMATIC	ON				
Patient ID			Height	Weight	Age
Physician			Diagnosis		•
Special Instructions:					
·					
	It presents with excessive varus or valgu le device can be built to a tracing or a ca c.				
Custom Eabricated Elb	ow Extension Brace with removable	knob Custor	m Fabricated Knee I	Extension Brace – with	removable knob

How to measure for a Pre-fabricated Elbow Brace:

- 1. Facing the patient, position the elbow in maximum extension and the wrist in neutral pronation/supination. See diagram to check proper positioning for measurement.
- 2. A circumference measurement should be taken around the arm at each level.
- 3. A diameter, medial to lateral (M-L) measurements, is also needed at each level.

Level A - is located 7 inches above joint center.

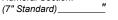
- Level B is located at the joint center. M-L should be taken in line with the humeral condyles and reflect the widest M-L.
- Level C is located 7 inches below joint center.

Patient's Measurements for Custom Elbow Brace


Affected Elbow: LEFT or RIGHT Knob Placement: MEDIAL or LATERAL

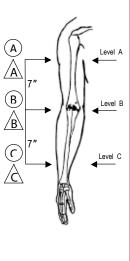
Standard Overall Length = 14 inches (specify if other):

Humeral Section:	Forearm Section:









Custom Fabricated Knee Extension Brace – with removable knob How to measure for a Custom Knee Brace:

- 1. Patient may be seated or lying down for measurements. Position leg in maximum extension.
- 2. A circumference measurement is the distance around the leg and should be taken at each level.
- 3. A diameter, medial to lateral (M-L) measurements, is the width of the leg and is needed at each level.
- Level A is located 10 inches above joint center.
- Level B is located at the joint center. M-L should be taken in line with mid patella and reflect the widest M-L.
- Level C is located 10 inches below joint center.

Patient's Measurements for Custom Knee Brace

 Affected Knee:
 LEFT or RIGHT

 Standard Overall Length = 20 inches (specify if other):

 Thigh Section:
 Calf Section:

 (10" Standard)
 (10" Standard)

	Circumference		M-L		
LEVELA	A	"	\mathbb{A}		"
LEVEL B	B	"	B		"
LEVEL C	Ô	"	\bigotimes		"

		AL	
\mathbb{A}		M	Level A
A B	10″))((Level B
B	10″	·)@(←
© A			Level C
<u>/C</u>			
		1.5221	